2.0x1.25mm SMD CHIP LED LAMP

Blue

PRELIMINARY SPEC



ATTENTION OBSERVE PRECAUTIONS FOR HANDLING **ELECTROSTATIC** DISCHARGE SENSITIVE

DEVICES

Part Number: APT2012PBC/A

Features

- 2.0mmx1.25mm SMT LED,0.75mm THICKNESS.
- LOW POWER CONSUMPTION.
- WIDE VIEWING ANGLE.
- IDEAL FOR BACKLIGHT AND INDICATOR.
- VARIOUS COLORS AND LENS TYPES AVAILABLE.
- PACKAGE: 2000PCS/REEL.
- MOISTURE SENSITIVITY LEVEL: LEVEL 3.
- RoHS COMPLIANT.

Description

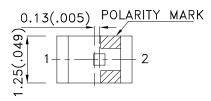
The Blue source color devices are made with InGaN on SiC Light Emitting Diode.

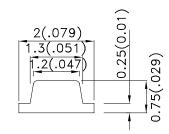
Static electricity and surge damage the LEDS.

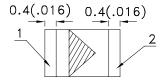
It is recommended to use a wrist band or anti-electrostatic glove when handling the LEDs.

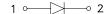
All devices, equipment and machinery must be electrically grounded.

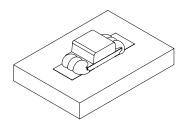
Package Dimensions











- 1. All dimensions are in millimeters (inches).
- 2. Tolerance is $\pm 0.1 (0.004")$ unless otherwise noted.
- 3. Specifications are subject to change without notice.4. The device has a single mounting surface. The device must be mounted according to the specifications.





PAGE: 1 OF 5 **SPEC NO: DSAE5168 REV NO: V.7** DATE: MAY/05/2007 APPROVED: WYNEC CHECKED: Allen Liu DRAWN: Y.L.LI ERP: 1203003730

Selection Guide

Part No.	Dice	Lens Type	Iv (mcd) [2] @ 20mA		Viewing Angle [1]
			Min.	Тур.	201/2
APT2012PBC/A	Blue (InGaN)	WATER CLEAR	18	60	120°

- 1. θ1/2 is the angle from optical centerline where the luminous intensity is 1/2 the optical centerline value. 2. Luminous intensity/ luminous Flux: +/-15%.

Electrical / Optical Characteristics at TA=25°C

Symbol	Parameter	Device	Тур.	Max.	Units	Test Conditions
λpeak	Peak Wavelength	Blue	468		nm	IF=20mA
λD [1]	Dominant Wavelength	Blue	470		nm	IF=20mA
Δλ1/2	Spectral Line Half-width	Blue	21		nm	IF=20mA
С	Capacitance	Blue	100		pF	VF=0V;f=1MHz
VF [2]	Forward Voltage	Blue	3.2	4	V	I=20mA
lR	Reverse Current	Blue		10	uA	V _R =5V

- 1.Wavelength: +/-1nm.
 2. Forward Voltage: +/-0.1V.

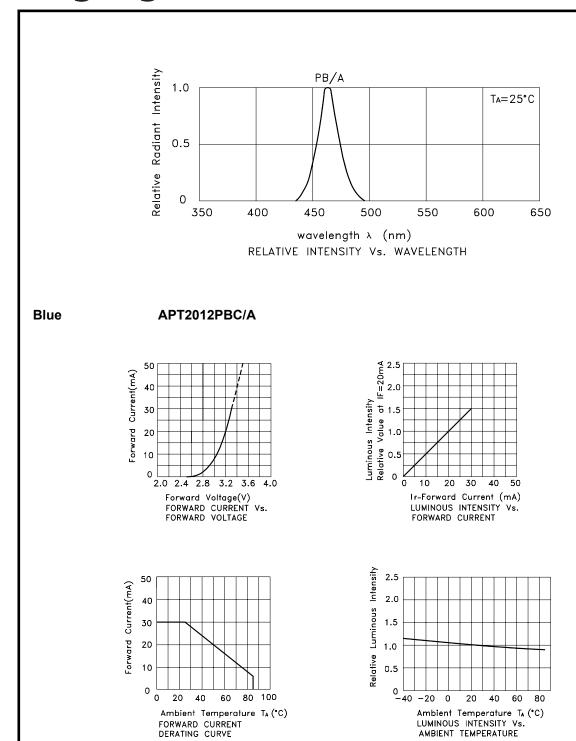
Absolute Maximum Ratings at TA=25°C

Alaborato maximum rtamigo at 171 20 0						
Units						
mW						
mA						
mA						
V						
-40°C To +85°C						
-40°C To +85°C						

Note:

1. 1/10 Duty Cycle, 0.1ms Pulse Width.

SPEC NO: DSAE5168 **REV NO: V.7** DATE: MAY/05/2007 PAGE: 2 OF 5 APPROVED: WYNEC **CHECKED: Allen Liu** DRAWN: Y.L.LI ERP: 1203003730



 SPEC NO: DSAE5168
 REV NO: V.7
 DATE: MAY/05/2007
 PAGE: 3 OF 5

 APPROVED: WYNEC
 CHECKED: Allen Liu
 DRAWN: Y.L.LI
 ERP: 1203003730

SPATIAL DISTRIBUTION

1.0

0.7

30°

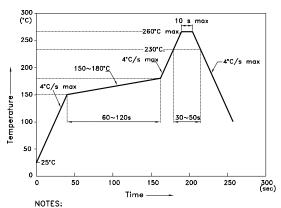
40°

50° 60° 70° 80°

90°

APT2012PBC/A

Reflow Soldering Profile For Lead-free SMT Process.



- NOTES:

 1.We recommend the reflow temperature 245°C(+/-5°C).The maximum soldering temperature should be limited to 260°C. 2.Don't cause stress to the epoxy resin while it is exposed to high temperature.
 3.Number of reflow process shall be 2 times or less.

Recommended Soldering Pattern (Units: mm; Tolerance: ± 0.1)



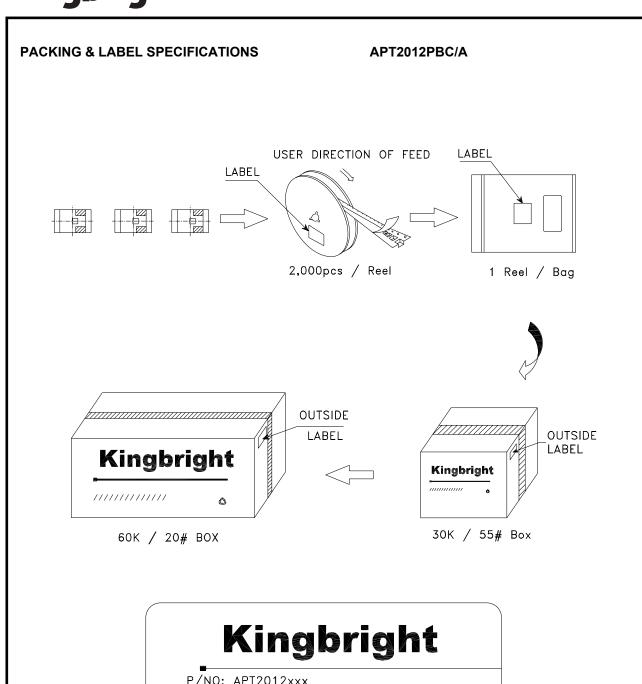
Tape Specifications (Units: mm)

TAPE 4.0±0.1 1.75 ± 0.1 4.0 ± 0.1 ø1.5 $^{+0.1}_{-0}$ 2.0±0.05 0.23 ± 0.05 0.84 ± 0.1 3.5 ± 0.05 $.0\pm0.2$.3±0.1 1.6±0.1 A-A SECTION

SPEC NO: DSAE5168 APPROVED: WYNEC

REV NO: V.7 CHECKED: Allen Liu DATE: MAY/05/2007 DRAWN: Y.L.LI

PAGE: 4 OF 5 ERP: 1203003730





SPEC NO: DSAE5168
APPROVED: WYNEC

REV NO: V.7 CHECKED: Allen Liu DATE: MAY/05/2007 DRAWN: Y.L.LI PAGE: 5 OF 5 ERP: 1203003730